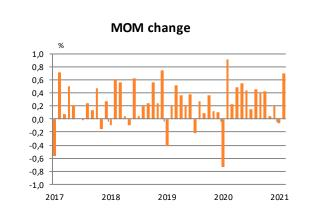
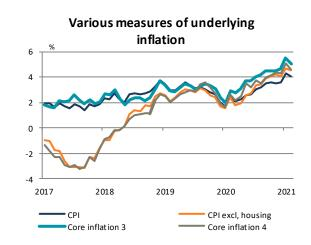
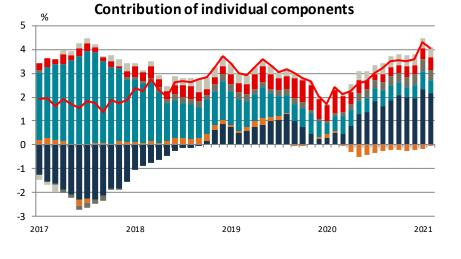


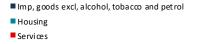
# Inflation

	Feb 2021	Jan 2021	Feb 2020
СРІ УоУ	4,1	4,3	2,4
Contribution of individual components :			
Imp, goods excl, alcohol, tobacco and petrol	2,2	2,3	0,5
Petrol	0,0	-0,2	0,1
Housing	0,6	0,8	0,6
Domestic goods excl, agricultural products	0,4	0,5	0,1
Services	0,5	0,5	0,9
Other components	0,4	0,4	0,1
Source: Statistics Iceland			

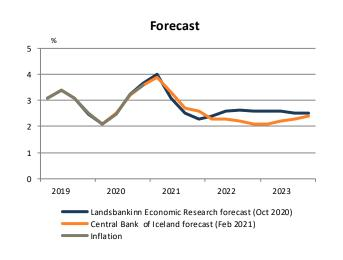




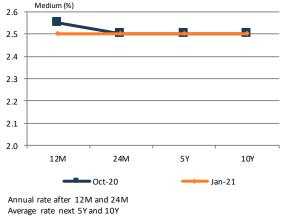




Petrol
Domestic goods excl, agricultural products
Other components



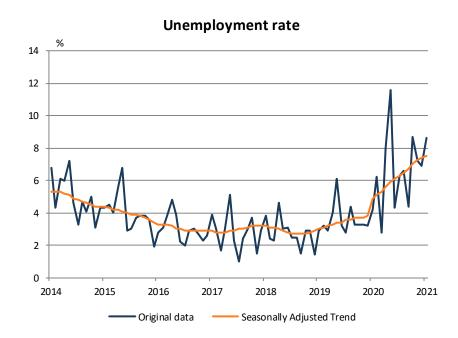


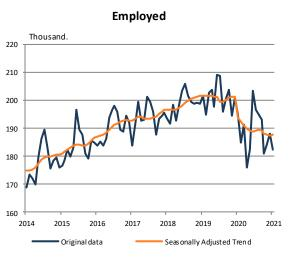


## Labour Force Survey

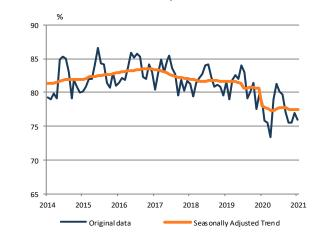
	Jan 2021	Dec 2020	Jan 2020
Activity rate (%)	76,0	77,0	78,3
Unemployment rate (%)	8,6	6,9	4,2
Employment rate (%)	69 <i>,</i> 5	71,6	75,1
Employed	182.300	187.900	194.800
Inactive	62.800	60.300	56.400
Unemployed	17.100	13.900	8.500
Average working hours	36,4	35,5	37,4
Comment Charting Tealand			

Source: Statistics Iceland

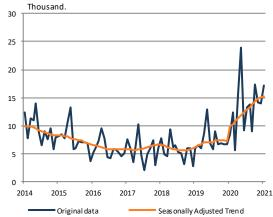




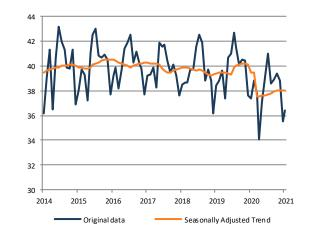
Activity rate







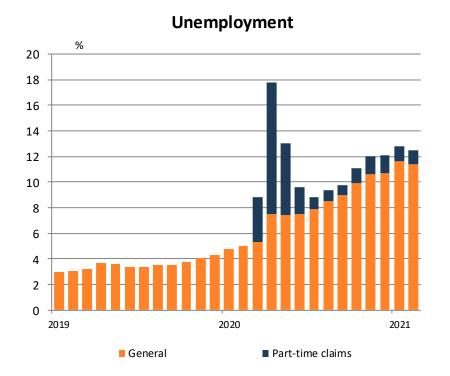
Average working hours



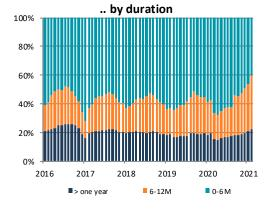
#### **Registered unemployment**

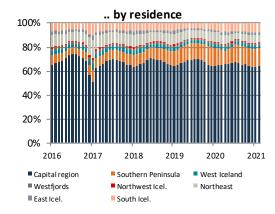
	Feb 2021	Jan 2021	Feb 2020
Total	12,5	12,8	5,0
General	11,4	11,6	5,0
Part-time claims	1,1	1,2	

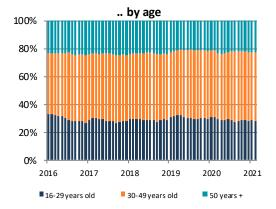
Source: Department of Labour

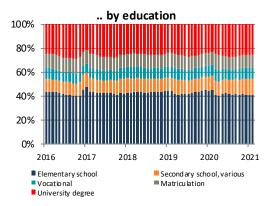








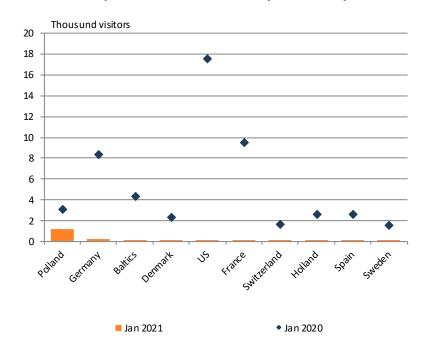


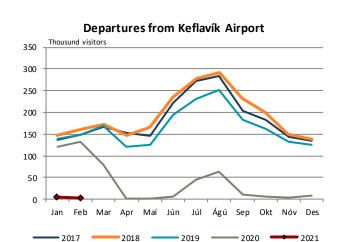


## **Tourism industry**

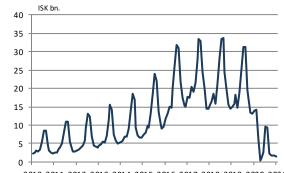
		YOY
Departures from Keflavík airp. (Feb., thousand)	3 <i>,</i> 0	-97,7%
Foreign payment card turover (Jan., ISK bn.)	1,4	-89,7%
Overnight stays in Hotels-foreigners (Des., thousanc	6,4	-97,5%
Occupancy rate (Des, %)	9,3	-39,8
Source: Statistics Iceland, Central Bank of Iceland, Icelandi Tourist Board		

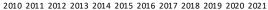
#### Departures fram Keflavik by nationality

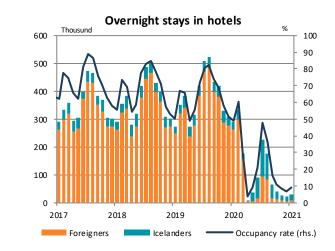




#### Foreign payment card turnover

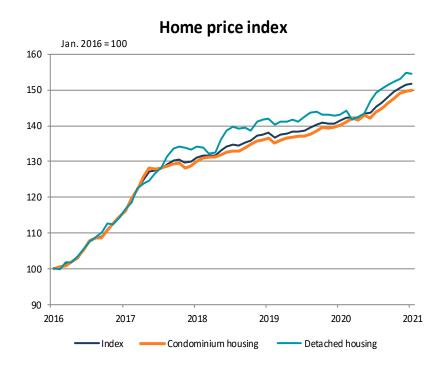


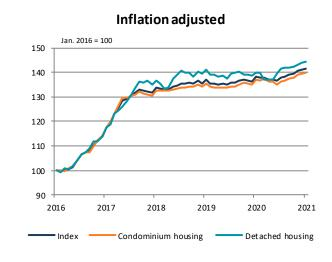


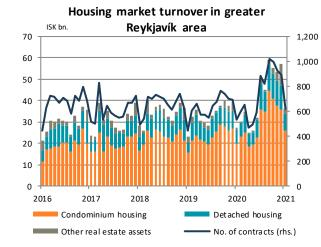


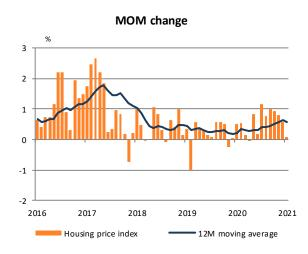
#### **Real estate market**

		YOY ch.
Housing price index (Jan.)	684.7	7.3%
Rental price index (Jan.)	201	-1.9%
Turover (Jan., ISK bn.)	36.0	32.7%
Source: Register Iceland, Statistics Iceland		

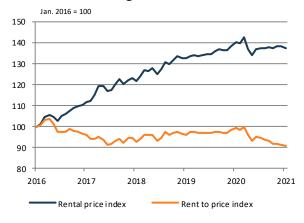








Housing rental market



Issuer: Landsbankinn Economic Research – hagfraedideild@landsbankinn.is

The contents and form of this document were produced by employees of Landsbankinn Economic Research and are based on information available to the public when the analysis was compiled. Assessment of this information reflects the views of Economic Research's employees on the analysis date, which may change without notice.

Neither Landsbankinn hf. nor its personnel can be held responsible for transactions based on the information and opinions expressed here. Attention should be drawn to the fact that Landsbankinn hf. may, at any time, have direct or indirect interests at stake either on its own behalf or through its subsidiaries or customers, for instance as an investor, creditor or service provider. Nonetheless, all analyses are prepared independently by Landsbankinn Economic Research and in accordance with the bank's rules on separation of activities accessible on the Landsbankinn website.