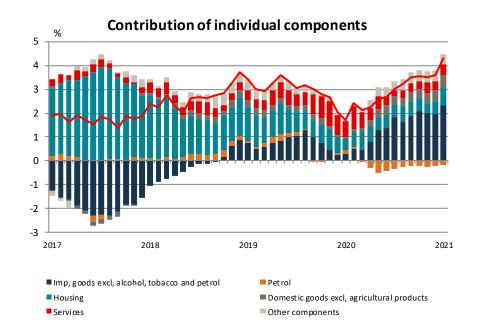
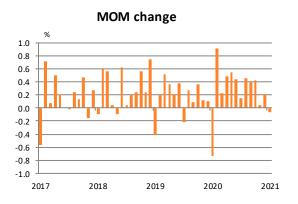


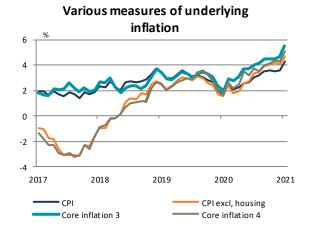
## **Inflation**

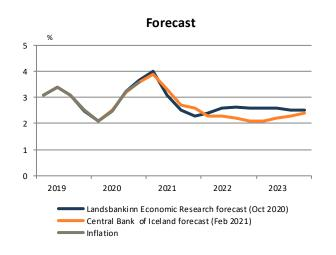
	Jan 2021	Dec 2020	Jan 2020
CPI YoY	4.3	3.6	1.7
Contribution of individual components :			
Imp, goods excl, alcohol, tobacco and petrol	2.3	2.0	0.3
Petrol	-0.2	-0.2	0.2
Housing	0.8	0.6	0.5
Domestic goods excl, agricultural products	0.5	0.5	0.1
Services	0.5	0.4	0.6
Other components	0.4	0.5	0.0

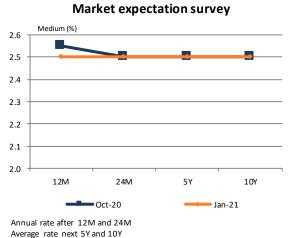
Source: Statistics Iceland











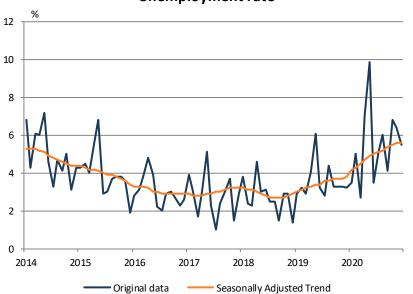


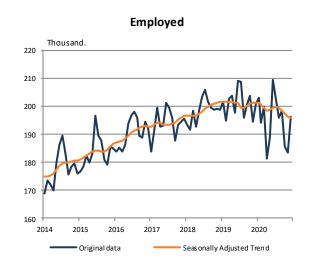
# **Labour Force Survey**

	Dec 2020	Nov 2020	Dec 2019
Activity rate (%)	79.3	78.2	79.8
Unemployment rate (%)	5.5	6.4	3.2
Employment rate (%)	74.9	73.2	77.3
Employed	196,200	183,400	200,700
Inactive	54,100	54,700	52,600
Unemployed	11,400	12,600	6,700
Average working hours	35.3	38.8	37.6

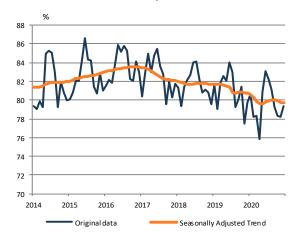
Source: Statistics Iceland

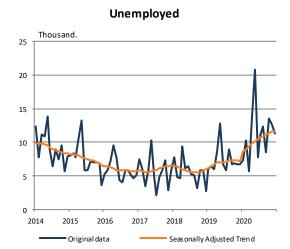
### **Unemployment rate**



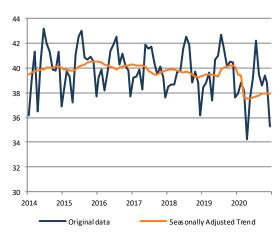


#### Activity rate





#### Average working hours



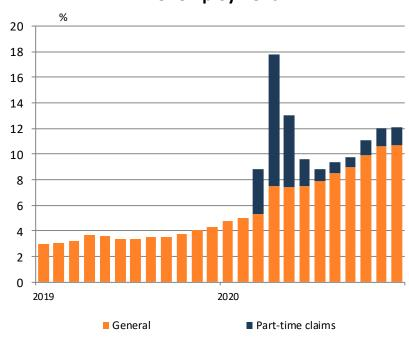


# **Registered unemployment**

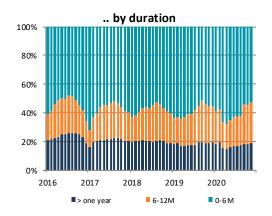
	Dec 2020	Nov 2020	Dec 2019
Total	12.1	12.0	4.3
General	10.7	10.6	4.3
Part-time claims	1.4	1.4	

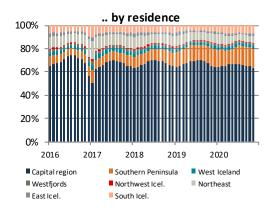
Source: Department of Labour

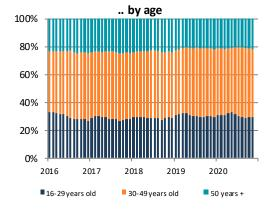
## Unemployment

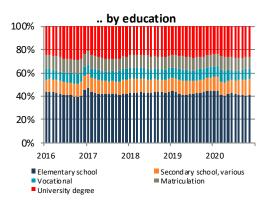


#### Number at end of month









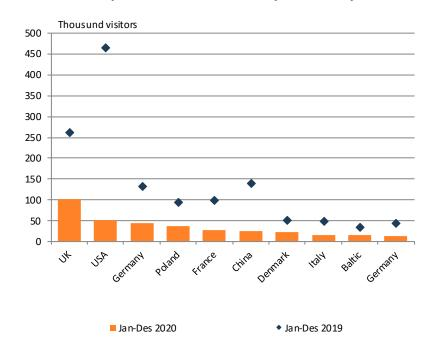


## **Tourism industry**

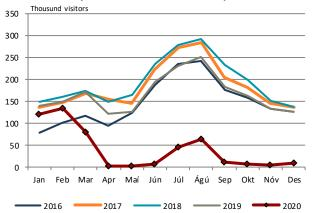
		YOY
Departures from Keflavík airp. (Nov., thousand)	8.1	-93.5%
Foreign payment card turover (Nov., ISK bn.)	1.7	-86.9%
Overnight stays in Hotels-foreigners (Nov., thousand	8.0	-97.2%
Occupancy rate (Nov, %)	8.3	-49.6

Source: Statistics Iceland, Central Bank of Iceland, Icelandi Tourist Board

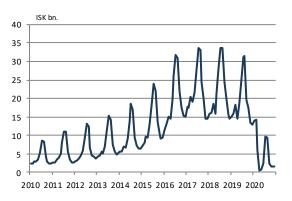
### Departures fram Keflavik by nationality

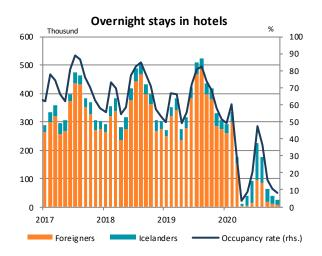


#### Departures from Keflavík Airport



#### Foreign payment card turnover



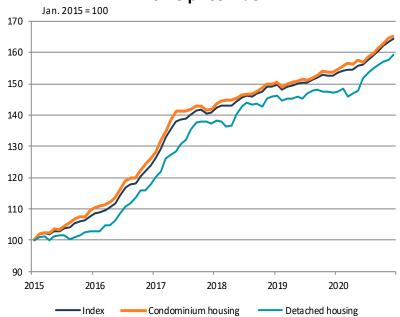


## Real estate market

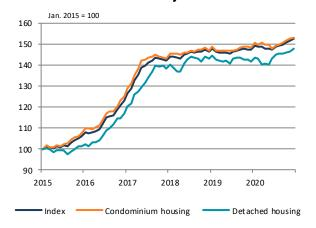
		YOY ch.
Housing price index (Dec.)	684.1	7.7%
Rental price index (Dec.)	202	0.0%
Turover (Dec., ISK bn.)	50.3	27.1%

Source: Register Iceland, Statistics Iceland

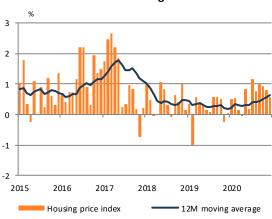
## Home price index



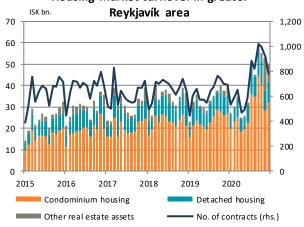
## Inflation adjusted



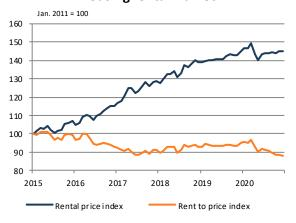
#### MOM change



#### Housing market turnover in greater



### Housing rental market





Issuer: Landsbankinn Economic Research - hagfraedideild@landsbankinn.is

The contents and form of this document were produced by employees of Landsbankinn Economic Research and are based on information available to the public when the analysis was compiled. Assessment of this information reflects the views of Economic Research's employees on the analysis date, which may change without notice.

Neither Landsbankinn hf. nor its personnel can be held responsible for transactions based on the information and opinions expressed here. Attention should be drawn to the fact that Landsbankinn hf. may, at any time, have direct or indirect interests at stake either on its own behalf or through its subsidiaries or customers, for instance as an investor, creditor or service provider. Nonetheless, all analyses are prepared independently by Landsbankinn Economic Research and in accordance with the bank's rules on separation of activities accessible on the Landsbankinn website.